Payments for Ecosystem Services

Presented by: Rebecca Asare NCRC

Beto Borges Director, Community and Markets Initiative Forest Trends 18 April 2013

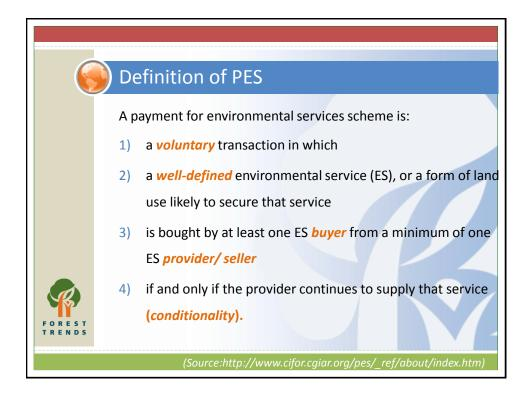






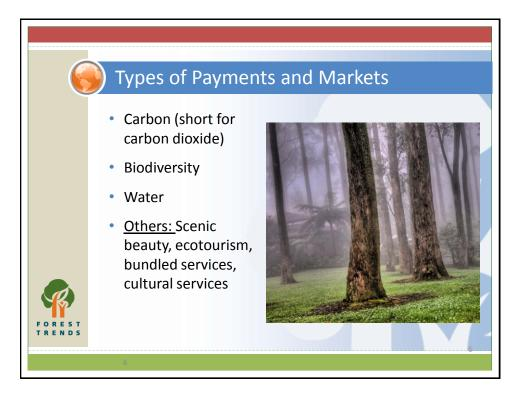
Defining Payments for Ecosystem Services


- Types of Payments & Markets (*REDD+/carbon, biodiversity, water*)
- Conditions that facilitate PES
- Who Pays & Who Receives (buyers and sellers)
- Roles & Responsibilities
- Potential Risks



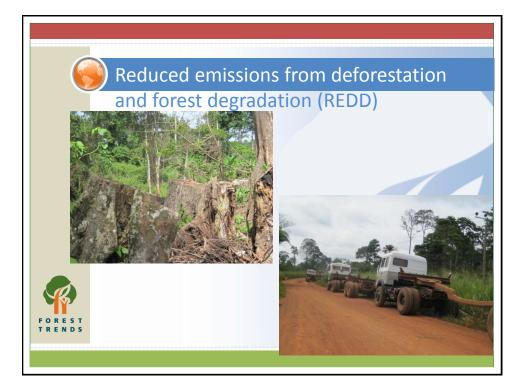


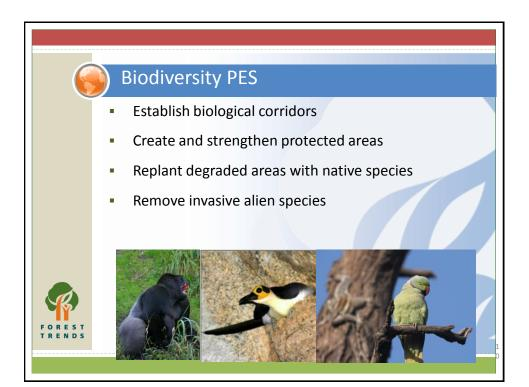






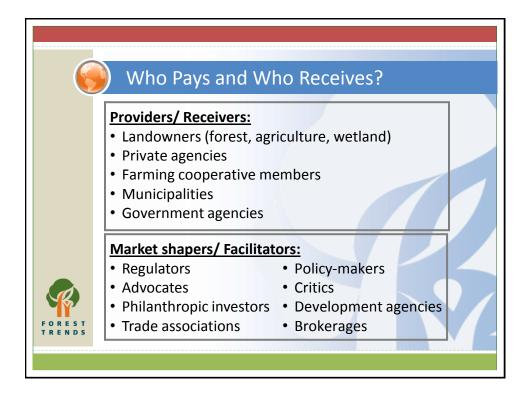


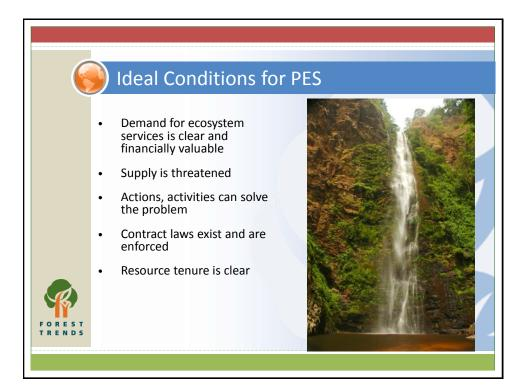






	Size of Markets	
	Market	value (USE)
<	Carbon (2011)	176,451,000,000
	Biodiversity (2010)	4,000,000,000
	Water (2011)	8,170,000,000
Carbon markets are much larger in scale than biodiversity and water markets due to the global preoccupation with global warming and established international markets.		r markets due to the the global warming and
FOREST TRENDS		





	Roles and responsibil	ities
	Stakeholder	Role/Responsibility
	Industry • Water company • Forestry companies • Mining companies	 Buyer of clean water Planning
	Communities	Seller of clean water due to good agriculture practices Keeping forest
	Non-governmental organizations	 Assist with technical studies and project planning/implementation Liaise between communities and industry re: contracts
O R E S T R E N D S	Universities	Technical studies



